# Source Lighting

# 2x4 Pickleball Court Light with Panel Light Appearance



**Delivered Lumens** 

26,500

Approved By:	
	Approved By:

# APPLICATIONS

High output 2x4 court light with a smooth, even panel light appearance. Non glare with even distribution for competitive play.

#### CONSTRUCTION

.032" white pre-painted aluminum housing, D92 diffused high impact polycarbonate lens. All fixtures are manufactured in the USA.

### MOUNTING

Lay-In for t-bar grid ceiling or universal mounting for surface, chain or cable. Suspension brackets included

#### SYSTEM SPECIFICATIONS

High flux linear LED modules: 80+ CRI, CCT: 3500K, 4000K or 5000K. Constant current LED power supplies: power factor > 0.9, THD < 20%, universal voltage 120-277v, 347-480v available.

#### **DIMMING & CONTROLS**

Optional wireless dimming may be controlled by a remote switch, PC or handheld device. Standard dimming options are 0-10v low voltage (10%), dim to off (0%) or dim by line voltage.

#### **RATINGS & WARRANTY**

Temperature rated from -20 $^{\circ}$ C to 50 $^{\circ}$ C (-4 $^{\circ}$ F to 122 $^{\circ}$ F), service life > 100,000 hours (L90), CSA listed, 5 year product warranty.

#### **Ordering Information**

Lumen ID

26000

Wattage

191

Model

RCxx24

RSD-RCxx24	Lumen ID	ССТ	Lens	Voltage
RSD-RCSM24 = Surface/Chain Mount	26000 Consult Factory For	40K 50K	D92 = Diffused Acrylic	U = Universal 120-277v 3 = 347v (Consult Factory) 4 = 480v (Consult Factory)
RSD-RCFM24 =	Additional Lumen			
Recessed Frame Out	Packages			
RSD-RCTB24 =				
Recessed T-Bar Lay-In				
Mounting Options	Dimming & Controls		Accessories	
Lay In or Frame Out	D0 = Dim to Off		C = Cord (Specify Length)	
No Designation Required	D10 = Dim to 10%		P = Plug (Specify NEMA)	
	DLV = Dim by Line Voltag	ge	EQ = Seismic Anti Sway Clips	
SM/CC = Universal Surface	MS = Motion Sensor		EM/2300 = EM Driver 2300 Lm	
or Chain Mount			EM/2900 = EM Driver 2900 Lm	
	Consult Factory For			
	Wireless Control Option	s		
				Made in the USA CUS

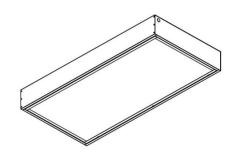
LPW

139

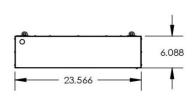
# rev 4/24

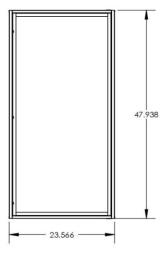


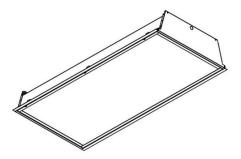
# DIMENSIONS: Pickleball Court 2x4 (PA)



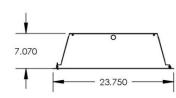
**RCSM24 Universal Surface or Chain Mount** 

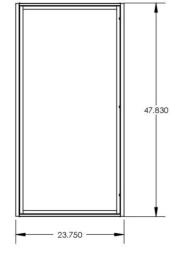


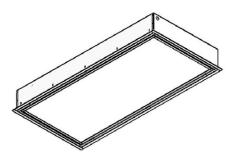




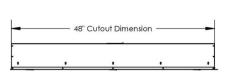
**RCFTB24 Recessed Lay-In for T-Bar Grid Ceiling** 

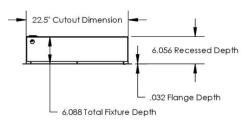


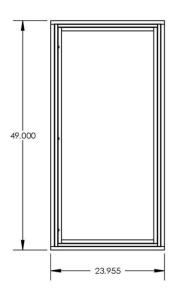




RCFM24 Recessed Frame Out for Hard Ceiling







Made in the USA



USA

rev 4/24